


Try not to walk down deserted streets on your own



If possible, walk with a friend down quiet or deserted streets



Do not leave valuables unattended. Pay attention to your surroundings



Keep your valuables safe and be aware of your surroundings

How to get help:



PROTECT YOURSELF

Phone triple zero (000) for immediate Police assistance

- · Police Non Urgent Assistance
 - Policelink 131444
- Translating & Interpreting Service (TIS) (24hrs)
- 131450 If you require an interpreter phone TIS and ask to be connected to one of the services above.
- Hearing Impairment National Relay Service
- 106 (Emergency)
- 0437 131 444 (Non-urgent Policelink SMS)



What you can do













Press the button and wait for the green walk signal, do not walk on the red signal



Cross the street on the green walk signal



For your safety do not sit at the back of the bus if you feel at risk



Sit at the front of the bus near the driver



At a pedestrian crossing do not walk if cars are coming



Check both ways before you walk across the pedestrian crossing



Be aware of your surroundings and try not to walk along dark streets at night



Walk along streets with good lighting at night